


Doc M Layout Guide



Safe Secure Accessible



Ironmongery

Doorsets

Access Control

Door Automation

Handrail & Balustrade





Safe Secure Accessible

Part M of the Building Regulations clearly sets out how the various components that make up an accessible toilet are to be laid out.

The objective of Part M is to ensure buildings (other than dwellings) have suitable toilet accommodation for everybody including wheelchair users, ambulant disabled people and people of all ages.

Please contact us for further guidance on how to comply with the latest regulations.





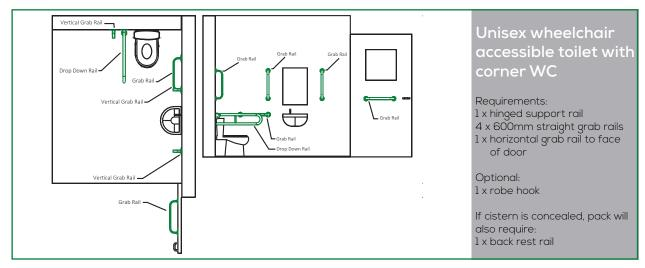


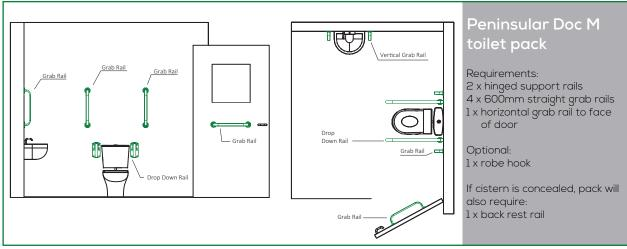


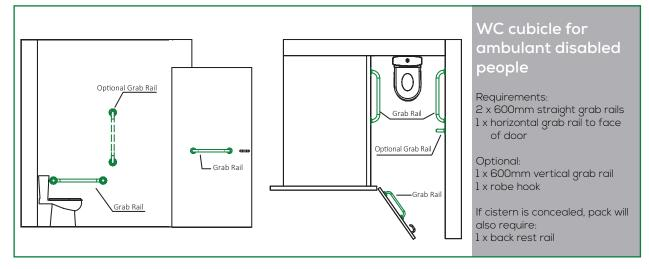
Our goal at Lloyd Worrall is to ensure that we always deliver solutions that promote a safe, secure and accessible environment.



Doc M Layout Guide

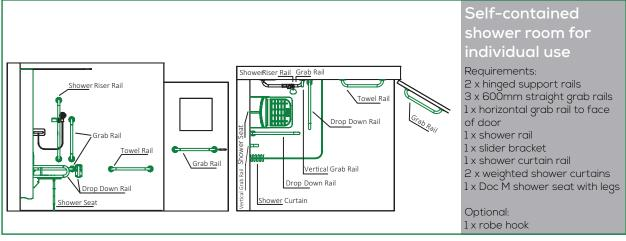


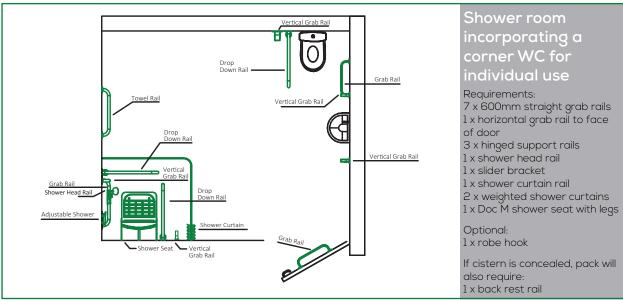


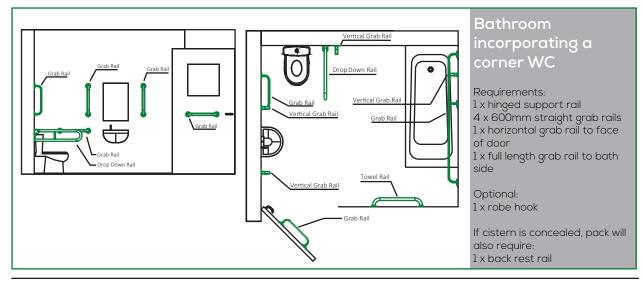




Doc M Layout Guide

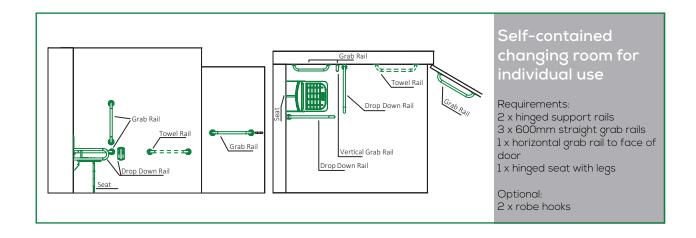








Doc M Layout Guide







Contact Us

Lloyd Worrall Manchester

E: manchester@lloydworrall.co.uk T: 0161 886 2740

Lloyd Worrall, Unit 25, Longwood Road, Trafford Park, Manchester, M17 1PZ

Lloyd Worrall Milton Keynes

E: miltonkeynes@lloydworrall.co.uk T: 01908 622 650

Lloyd Worrall, Unit 2, Bilton Road, Bletchley, Milton Keynes, MK1 1HW

Lloyd Worrall Newcastle upon Tyne

E: newcastle@lloydworrall.co.uk T: 0191 226 0888

Lloyd Worrall, Units 13-15, Noble Street Industrial Estate, off Scotswood Road, Newcastle upon Tyne, NE4 7PD

Lloyd Worrall Sheffield

E: sheffield@lloydworrall.co.uk T: 0114 244 3350

Lloyd Worrall, Unit 5, Magna 34 Business Park, Temple Road, Templeborough, S60 1DX

Wolverhampton

Doorsets:

E: enquiries@lloydworrall.co.uk

T: 01902 866 564

Handrail and Balustrade:

E: handb@lloydworrall.co.uk

T: 01902 866 561

Lloyd Worrall, The Technology Centre Wolverhampton Science Park, Glasier Drive, Wolverhampton, WV10 9RU



Ironmongery

Doorsets

Access Control

Door Automation

Handrail & Balustrade

